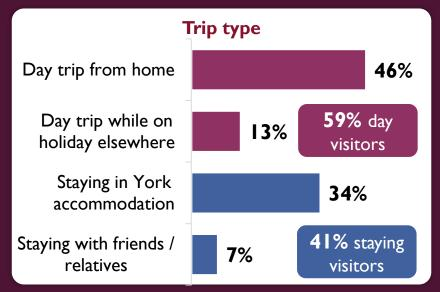
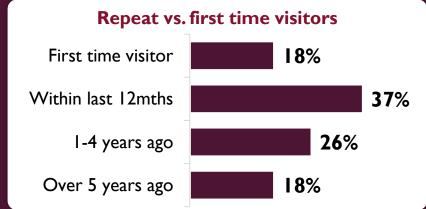
All Visitors to York 2023 (Day and Staying)

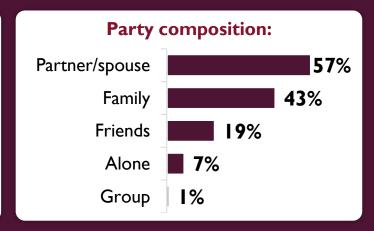


The York Visitor Survey is a face-to-face survey of visitors to York on a day/staying trip for holiday purposes. 2023 results are based on 951 interviews with visitors (560 day and 388 staying) conducted in various locations in York between January and December 2023

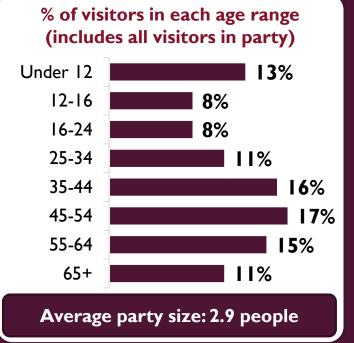


Visitor satisfaction by visitor type:	Day visitors	Staying visitors	Total visitors
Overall experience good/ very good	95%	98%	97%
Likely to recommend York	99%	99%	99%
Likely to return in next 2 years	83%	59%	73%









York Staying Visitors 2023

VisitYork

Accommodation type (paid and unpaid)



53% Hotel



17% Self catering



17% Staying with friends/relatives



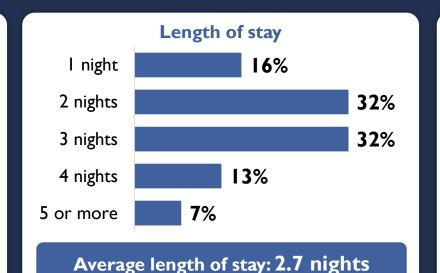
8% B&B/Guesthouse/Inn/Pub



4% Caravan/campsite/motorhome



1% Group accommodation/hostel





98% booked accommodation in advance

How far in advance booking was made:

Less than a month

1-3 months

30%

31%

3-6 months

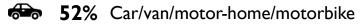
Over 6 months

13%

Other	locations	visited	during	stay
-------	------------------	---------	--------	------

50%	None – stayed in York	
15%	London	
14%	Yorkshire Coast	
11%	Edinburgh	
8%	Leeds	
6%	North York Moors	
5%	Harrogate	
4%	Ryedale District	
4%	Yorkshire Dales	
4%	Other towns in Yorkshire	

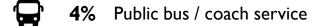
Mode(s) of transport used to get to York

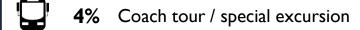












3% Ferry

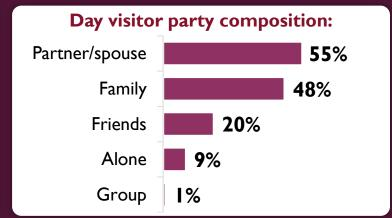
5 1 1 1	,
Paid accommodation per night	£51
Spend during day	£65


Average spend per person (inc. children)

York Day Visitors 2023 (From Home or a Holiday Base outside York)

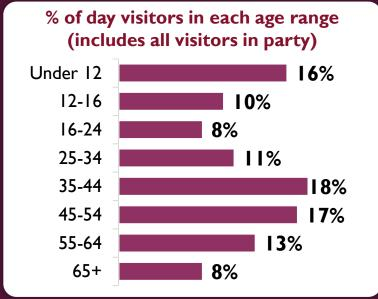
VisitYork











Average spend per person (inc. children)

Day visitor spend

£43

