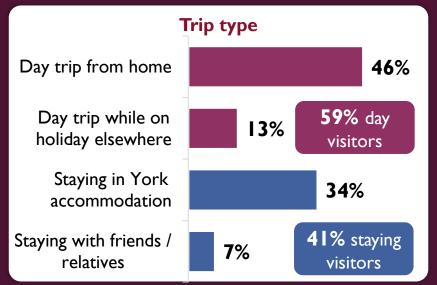
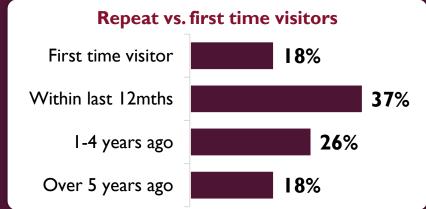
### All Visitors to York 2023 (Day and Staying)

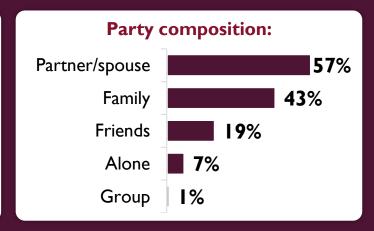


The York Visitor Survey is a face-to-face survey of visitors to York on a day/staying trip for holiday purposes. 2023 results are based on 951 interviews with visitors (560 day and 388 staying) conducted in various locations in York between January and December 2023

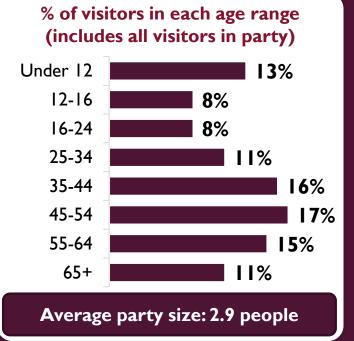


Visitor satisfaction by visitor type:	Day visitors	Staying visitors	Total visitors
Overall experience good/ very good	95%	98%	97%
Likely to recommend York	99%	99%	99%
Likely to return in next 2 years	83%	59%	73%



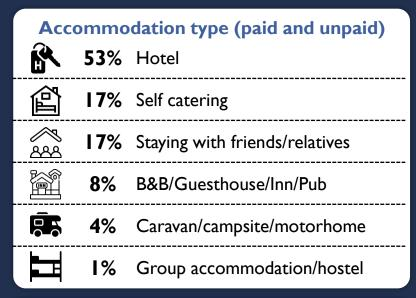


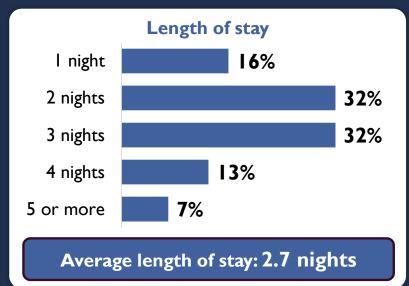




## **York Staying Visitors 2023**

# **VisitYork**









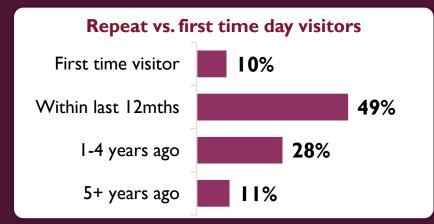
Other	Other locations visited during stay		
50%	None – stayed in York		
15%	London		
14%	Yorkshire Coast		
11%	Edinburgh		
8%	Leeds		
6%	North York Moors		
5%	Harrogate		
4%	Ryedale District		
4%	Yorkshire Dales		
4%	Other towns in Yorkshire		

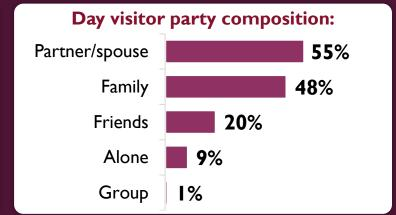
Mode(s) of transport used to get to York				
<b>~</b>	<b>52</b> %	Car/van/motor-home/motorbike		
	42%	Train		
<b>†</b>	20%	Airplane		
	5%	Taxi		
	4%	Public bus / coach service		
	4%	Coach tour / special excursion		
	3%	Ferry		
<del>△</del> 3	2%	Park & Ride		


Average spend per person (inc. children)				
Paid accommodation per night	£51			
Spend during day	£65			

### York Day Visitors 2023 (From Home or a Holiday Base outside York)

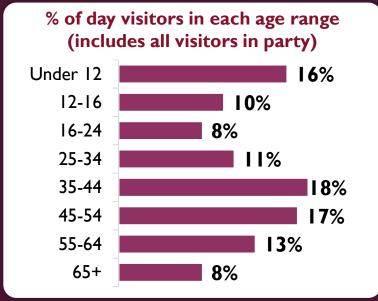
# **VisitYork**











Average spend per person (inc. children)

Day visitor spend

£43

